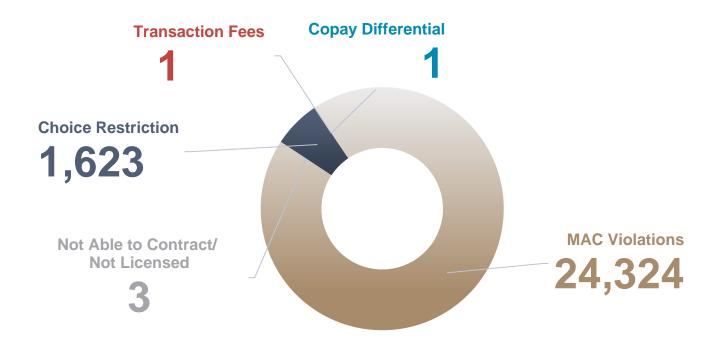


PBM COMPLIANCE AND ENFORCEMENT REPORT

Alleged Violations of PBMs Received in Second Quarter of 2023 (April-June)



5,091
Violations
Resolved/Legal
Referrals

39
Number of Complaints

25,952 Number of Alleged Violations

PBM COMPLIANCE AND ENFORCEMENT REPORT

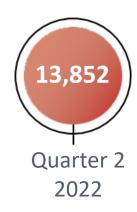
YEAR OVER YEAR COMPARISON:

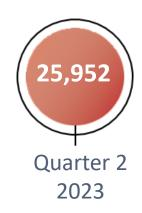
COMPLAINTS:





ALLEGED VIOLATIONS:





VIOLATIONS RESOLVED/LEGAL REFERRAL:



